UNITED STATES SECURITIES AND EXCHANGE COMMISSION

Washington, D.C. 20549

FORM 8-K

CURRENT REPORT
Pursuant to Section 13 or 15(d)
of the Securities Exchange Act of 1934

Date of Report (Date of earliest event reported): February 24, 2021

BENITEC BIOPHARMA INC.

(Exact name of registrant as specified in its charter)

Delaware (State or Other Jurisdiction of Incorporation) 001-39267 (Commission File Number) 84-462-0206 (IRS Employer Identification No.)

3940 Trust Way, Hayward, California (Address of Principal Executive Offices)

94545 (Zip Code)

Registrant's Telephone Number, Including Area Code: (510)780-0819

(Former Name or Former Address, if Changed Since Last Report): Not Applicable

Common Stock, par value \$0.0001		BNTC	The Nasdaq Stock Market LLC	
Т	itle of each class	Trading Symbol(s)	Name of each exchange on which registered	
ecurities registered	pursuant to Section 12(b) of the Act:			
Pre-commenc	ement communications pursuant to Rule	13e-4(c) under the Exchange Act (17 C	FR 240.13e-4(c))	
Pre-commencement communications pursuant to Rule 14d-2(b) under the Exchange Act (17 CFR 240.14d-2(b))				
Soliciting material pursuant to Rule 14a-12 under the Exchange Act (17 CFR 240.14a-12)				
Written comn	Written communications pursuant to Rule 425 under the Securities Act (17 CFR 230.425)			
neck the appropria Ilowing provision	2	ended to simultaneously satisfy the filin	ng obligation of the registrant under any of the	

Indicate by check mark whether the registrant is an emerging growth company as defined in Rule 405 of the Securities Act of 1933 (§230.405 of this chapter) or Rule 12b-2 of the Securities Exchange Act of 1934 (§240.12b-2 of this chapter)

Emerging Growth Company 🗵

If an emerging growth company, indicate by check mark if the registrant has elected not to use the extended transition period for complying with any new or revised financial accounting standards provided pursuant to Section 13(a) of the Exchange Act.

Item 7.01 Regulation FD Disclosure.

On February 24, 2021, Benitec Biopharma Inc. (the "Company") issued a presentation on the results of the interim analysis of theBB-301 pilot dosing study (the "Study"). A copy of the presentation is attached hereto as Exhibit 99.1 to this Current Report on Form 8-K and is incorporated by reference herein to this Item 7.01.

Item 8.01 Other Events.

Also on February 24, 2021, the Company issued a press release regarding the results of the Study. A copy of the press release is attached as Exhibit 99.2 to this Current Report on Form 8-K and is incorporated by reference herein to this Item 8.01.

Item 9.01 Financial Statements and Exhibits.

(d) Exhibits

Exhibit No.	Description
99.1	Presentation of Benitec Biopharma Inc. dated February 24, 2021
99.2	Press Release of Benitec Biopharma Inc. dated February 24, 2021

SIGNATURES

Pursuant to the requirements of the Securities Exchange Act of 1934, the registrant has duly caused this report to be signed on its behalf by the undersigned, thereunto duly authorized.

BENITEC BIOPHARMA INC.

Date: February 24, 2021 By: /s/ Jerel A. Banks

Name: Jerel A. Banks
Title: Chief Executive Officer



Interim Results of IND-Enabling Large Animal Study for BB-301

February 2021

Copyright © Benitec Biopharma Inc www.benitec.com

,



Safe Harbor Statement

This presentation contains "forward-looking statements" within the meaning of section 27A of the US Securities Act of 1933 and section 21E of the US Securities Exchange Act of 1934. Benitec has tried to identify such forward-looking statements by use of such words as "expects," "intends," "hopes," "anticipates," "believes," "could," "may," "evidences" and "estimates," and other similar expressions, but these words are not the exclusive means of identifying such statements. Such statements include, but are not limited to, any statements relating to Benitec's pipeline of ddRNAi-based therapeutics, including the initiation, progress and outcomes of clinical trials and any other statements that are not historical facts. Such forward-looking statements involve risks and uncertainties, including, but not limited to, risks and uncertainties relating to the difficulties or delays in our plans to develop and potentially commercialize our product candidates, the timing of the initiation and completion of preclinical and clinical trials, the timing of patient enrolment and dosing in clinical trials, the timing of expected regulatory filings, the clinical utility and potential attributes and benefits of ddRNAi and our product candidates, potential future out-licenses and collaborations, our intellectual property position and duration of our patent portfolio, the ability to procure additional sources of financing and other risks detailed from time to time in filings that Benitec makes with US Securities and Exchange Commission, including our most recent annual report on Form 20-F and our reports on Form 6-K. Such statements are based on management's current expectations, but actual results may differ materially due to various factors, including those risks and uncertainties mentioned or referred to in this presentation. Accordingly, you should not rely on those forward-looking statements as a prediction of actual future results.

Copyright © Benitec Biopharma Inc www.benitec.com

Gene Silencing: A Validated Approach to the Treatment of Some Genetic Diseases



- Mutation of a single gene can cause a chronic disease via the resulting intracellular production of a diseasecausing protein (i.e. an abnormal form of the protein of interest)
- Genetic disorders of this type can often be treated exclusively by "silencing" the intracellular production of the disease-causing protein through well-validated biological approaches like RNA interference ("RNAi")
 - RNAi employs small nucleic acid molecules to activate an intracellular enzyme complex, and this biological pathway temporarily reduces the production of the disease-causing protein
 - In the absence of the disease-causing protein, normal cellular function is restored, and the chronic disease improves or resolves
- However, many genetic disorders are not amenable to gene silencing approaches, as the diseased cells
 produce a mixture of the normal protein of interest and the disease-causing variant of the protein, and the
 underlying genetic mutation does not allow for selective targeting of the disease-causing variant
 - In these cases it is impossible to exclusively silence the disease-causing protein without simultaneously silencing the normal intracellular protein of interest whose presence is vital to normal cellular functions

Copyright © Benitec Biopharma Inc www.benitec.com

"Silence and Replace": Permanent Gene Silencing and 🛹 B E N I ⊤ E C Tissue-Specific Restoration of Biological Function

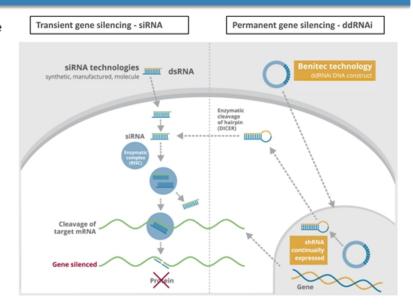


- Our proprietary DNA-directed RNA interference (ddRNAi) platform combines RNAi with classical AAV-based gene therapy
- Through the use of the ddRNAi platform Benitec creates genetic medicines that, following a single administration, will enable target tissues to perpetually produce siRNA molecules which facilitate the sustained silencing of disease-causing genes
- Importantly, the ddRNAi platform also allows for concomitant delivery of wild type replacement genes, and these distinct genetic elements work in concert to silence the expression of disease-causing mutant genes and to simultaneously replace the mutant genes with normal (wild type) genes to restore the natural underlying physiology of the diseased tissues
- BB-301, the most advanced genetic medicine currently under development by Benitec, employs this "Silence and Replace" approach for the treatment of Oculopharyngeal Muscular Dystrophy (OPMD)

Copyright @ Benitec Biopharma Inc www.benitec.com

Platform Enables Gene Therapy and Permanent Gene Silencing: DNA-Directed RNA Interference (ddRNAi)

- Combines RNA interference with gene therapy delivery
- Long-term therapeutic potential from a single administration
- Constant, steady-state levels of shRNA expression
- Silence a single gene or target multiple genes simultaneously
- Simultaneous silencing of disease-causing genes and co-expression of normal genes to restore biological function



Copyright © Benitec Biopharma Inc www.benitec.com



BB-301 for Oculopharyngeal Muscular Dystrophy

- LATE-STAGE NON-CLINICAL ASSET WITH CATEGORY-LEADING BIOLOGICAL EFFICACY
- GLOBAL PREVALENCE OF OPMD EXCEEDS 15,000 PATIENTS AND COMMERCIAL OPPORTUNITY EXCEEDS \$1 BILLION OVER THE LIFE OF THE PRODUCT

Copyright © Benitec Biopharma Inc www.benitec.com

О

Oculopharyngeal Muscular Dystrophy Lead Candidate BB-301: *Product Overview*



Oculopharyngea Muscular Dystrophy

- Rare, autosomal dominant, monogenic disease
- Estimated prevalence of 15,000 patients in Western countries
- Characterized by eyelid drooping, swallowing difficulties, proximal limb weakness, death due to aspiration pneumonia and malnutrition

BB-301 Product Profile/Milestones

- Designed to treat dysphagia associated with OPMD
- 'Silence and Replace' represents a unique gene therapy mechanism
- 'Silence': Inhibits mutant and wildtype PABPN1 gene expression
- 'Replace': Simultaneously reintroduces normal PABPN1 gene to restore function
- Clinical trial to begin enrollment over the next 18-to-22 months

Value / Commercial Opportunity

- Orphan Drug Designation received in the US and EU provides commercial exclusivity and expeditious development path
- Commercial scale manufacturing process has been optimized and reproducibly executed
- Commercial opportunity in excess of \$1 billion over the life of the product

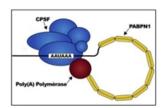
Copyright © Benitec Biopharma Inc www.benitec.com

Genetic Basis of OPMD: Expansion of the Poly-Alanine Tract Within PABPN1



PABPN1:

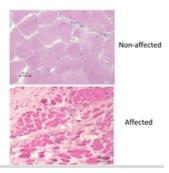
 Ubiquitous factor that promotes interaction between the poly(A) polymerase and CPSF (cleavage and polyadenylation specificity factor) and, thus, controls the length of mRNA poly(A) tails, mRNA export from the nucleus, and alternative poly(A) site usage



In OPMD:

- Genetic mutation results in trinucleotide repeat expansion within exon 1 of PABPN1 and results in an expanded poly-alanine tract at the N-terminal end of PABPN1
- Mutation generates a protein with an N-terminal expanded polyalanine tract of up to 18 contiguous alanine residues prone to form aggregates called intranuclear inclusions (INIs)
- INIs that also sequester wild type PABPN1 could contribute to the "loss of function" phenotype associated with OPMD

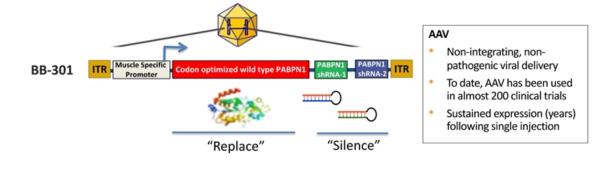
WT ATG (GCG)₆ ------(GCA)₃ GCG GGG GCT GCG.. MUT ATG (GCG)₆ (GCG)₁₋₇ (GCA)₃ GCG GGG GCT GCG...--



Copyright © Benitec Biopharma Inc www.benitec.com

BB-301: Single-Vector "Silence and Replace" Approach BENITEC





G S G P G R R R H L V P G A G G E Wild type Sequence Codon Optimized Sequence G S G P G R R R L V P G A G G E

Copyright © Benitec Biopharma Inc www.benitec.com

IND-Enabling Studies for BB-301 to be Completed Over the Next 12-to-18 Months



- The IND-enabling non-clinical studies outlined below are being carried out under the guidance of the scientific team at Benitec in close collaboration with a team of Thought Leaders in both medicine and surgery that have been deeply engaged in the treatment of OPMD patients for several decades
- 8-week Pilot Dosing study in Beagle dogs to confirm the transduction efficiency of BB-301 following direct intramuscular injection into the pharyngeal muscles via the use of an open surgical approach (Beagle dog dosing has been completed in this study, and tissue analyses are currently ongoing)
 - Direct injection of BB-301 into the tibialis anterior muscle of A17 mice achieved robust transduction of the targeted skeletal muscle cells
 - This follow-up study in Beagle dogs is being conducted to optimize the proprietary dosing and surgical administration
 procedures for BB-301 injection into the pharyngeal muscle tissues that underlie the morbidity and mortality of OPMD and to
 refine the core analytical methods employed following the completion of dosing
- · 12-week GLP Toxicology and Biodistribution study in Beagle dogs

Copyright © Benitec Biopharma Inc

8-Week BB-301 Pilot Dosing Study in Beagle Dogs: Study Rationale and Background



- BB-301 is directly injected into the pharyngeal muscles known to underlie the morbidity and mortality
 characterizing the natural history of OPMD, and large animals (e.g. canine subjects) possess anatomical
 architecture in the pharyngeal region similar to that of Human subjects with OPMD and were, therefore,
 identified by global regulatory agencies and our key collaborators as ideal subjects for the IND-enabling
 studies
- Against this backdrop, the BB-301 Pilot Dosing Study in Beagle dogs was conducted to demonstrate that direct intramuscular injection of BB-301 via the use of a proprietary dosing device in an open surgical procedure could safely achieve the following goals:
 - Biologically significant, highly-consistent, dose-dependent levels of BB-301 tissue transduction (i.e. delivery of the multi-functional genetic construct into the target pharyngeal muscle cells)
 - Durable, broad-based, dose-dependent expression within the pharyngeal muscle cells of the three distinct genes comprising the BB-301 gene construct (i.e. siRNA13, siRNA17, and codon optimized PABPN1)
 - Durable and biologically significant levels of target gene knock-down (i.e. inhibition of the expression of the gene of interest) within the pharyngeal muscle cells

Copyright © Benitec Biopharma Inc

8-Week BB-301 Pilot Dosing Study in Beagle Dogs: Study Design and Background



- The 8-week Pilot Dosing Study evaluated the safety and biological activity of two concentrations of BB-301 (1.0+E13 vg/mL and 3.0+E13 vg/mL) across three distinct doses (1.0+E13 vg/mL, 3.0+E13 vg/mL with a low injection volume, and 3.0+E13 vg/mL with a high injection volume) following direct intramuscular injection into the Hypopharyngeus (HP) muscles and the Thyropharyngeus (TP) muscles of Beagle dogs via the use of a proprietary delivery device employed in an open surgical procedure
 - The HP muscle in Beagle dogs corresponds to the Middle Pharyngeal Constrictor muscle in Human subjects, and the TP muscle in Beagle dogs corresponds to the Inferior Pharyngeal Constrictor muscle in Human subjects
- BB-301 was injected only on Day 1 of the Pilot Dosing Study, and the corresponding canine pharyngeal
 muscles were harvested for analysis after 8 weeks on study
- BB-301 dosing was carried out by both a veterinary surgeon and a practicing Otolaryngologist who has
 extensive experience with the provision of palliative surgical care for OPMD patients
- Data analyses are ongoing for the canine subjects treated in BB-301 Pilot Dosing Study, and the interim datapoints highlighted in this presentation are derived from the completed analyses of pharyngeal muscle tissues isolated from the 6 Beagle dog subjects to date (of the 24-subject study population)
 - The data-set and the initial conclusions will be updated as additional subjects are analyzed

Copyright © Benitec Biopharma Inc www.benitec.com

Interim Results for the Pilot Dosing Study: Summary of the Key Observations to Date



An interim analysis of the BB-301 Pilot Dosing Study in Beagle dogs revealed:

- Biologically significant, highly-consistent, dose-dependent levels of BB-301 tissue transduction (i.e. delivery of the multi-functional genetic construct into the target pharyngeal muscle cells)
 - BB-301 copy numbers ranging from 1.7 copies per cell up to 8.6 copies per cell were achieved in the respective pharyngeal muscles after a single administration of increasing doses of BB-301
- Durable, broad-based, dose-dependent expression within the pharyngeal muscle cells of the three distinct genes comprising the BB-301 gene construct (i.e. siRNA13, siRNA17, and codon optimized PABPN1)
- Durable and biologically significant levels of target gene knock-down (i.e. inhibition of the expression of the gene of interest) within the pharyngeal muscle cells
 - Low-Dose, Intermediate-Dose, and High-Dose BB-301 administration achieved similar levels of inhibition, with an average of 74% inhibition of PABPN1 expression observed across all doses
 - BB-301 has been evaluated in prior non-clinical studies in animals that express mutant PABPN1 and manifest the key signs and symptoms of OPMD and, in these animal models of OPMD, the achievement of PABPN1 silencing levels of 31% inhibition or higher led to complete resolution of OPMD disease symptoms and correction of the histological hallmarks of OPMD

Copyright © Benitec Biopharma Ltd www.benitec.com

Interim Results for the Pilot Dosing Study: Pharyngeal BENITEC Muscle Tissue Transduction Levels for BB-301



An interim analysis of the BB-301 pharyngeal muscle tissue transduction levels revealed biologically significant, highly-consistent, dose-dependent levels of BB-301 tissue transduction (i.e. delivery of the multi-functional genetic construct into the target pharyngeal muscle cells)

In the HP muscle:

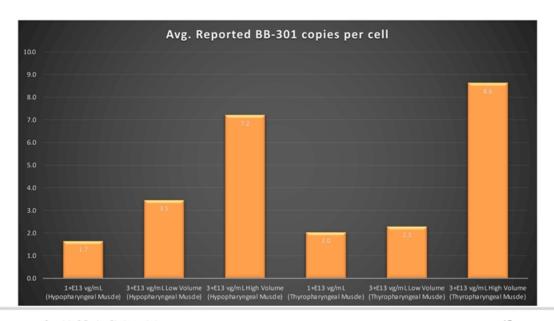
- Low-Dose BB-301 (1.0E+13 vg/mL) achieved a vector copy number of 1.7 copies per cell
- Intermediate-Dose BB-301 (3.0E+13 vg/mL, low volume) achieved a vector copy number of 3.5 copies per cell
- High-Dose BB-301 (3.0E+13 vg/mL, high volume) achieved a vector copy number of 7.2 copies per cell

In the TP muscle:

- Low-Dose BB-301 (1.0E+13 vg/mL) achieved a vector copy number of 2.0 copies per cell
- Intermediate-Dose BB-301 (3.0E+13 vg/mL, low volume) achieved a vector copy number of 2.3 copies per cell
- High-Dose BB-301 (3.0E+13 vg/mL, high volume) achieved a vector copy number of 8.6 copies per cell

Copyright © Benitec Biopharma Ltd www.benitec.com

Interim Results for the Pilot Dosing Study: Pharyngeal Muscle Tissue Transduction Levels for BB-301 BENITEC BIOPHARMA Silencing genes for life



Copyright © Benitec Biopharma Ltd www.benitec.com

Interim Results for the Pilot Dosing Study: Gene Expression Levels for BB-301 within Pharyngeal Muscles BENITEC Expression Levels for BB-301 within Pharyngeal Muscles

- BB-301 encodes two distinct siRNA species:
 - siRNA13
 - siRNA17
- BB-301 encodes 2 distinct siRNA species (i.e. siRNA13 and siRNA17) which are each, independently, capable of inhibiting (i.e. "silencing") the expression of the mutant form of the PABPN1 protein and the wild type (i.e. endogenous) form of the PABPN1 protein
- Importantly, the mutant form of the PABPN1 protein underlies the development and progression of OPMD
- BB-301 also codes for a wild type version of the PABPN1 protein whose intracellular expression is
 unaffected by the inhibitory activities of siRNA13 and siRNA17, and this codon optimized PABPN1
 protein (i.e. coPABPN1) serves to replenish the endogenous form of the PABPN1 protein and to
 replace the mutant form of PABPN1 that underlies the development and progression of OPMD in
 diseased tissues
 - For comparative purposes, is should be noted that the average level of expression for wild type PABPN1 within the pharyngeal muscle cells of Beagle dogs is 4.5 copies per cell to 7.8 copies per cell

Copyright © Benitec Biopharma Ltd www.benitec.com

Interim Results for the Pilot Dosing Study: Gene Expression Levels for BB-301 within Pharyngeal Muscles BENITEC BIOPHARMA Silencing genes for life

 An interim analysis of the BB-301 expression levels within the target pharyngeal muscle tissues revealed biologically significant, highly-consistent, dose-dependent levels of gene expression

In the HP muscle:

- Low-Dose BB-301 (1.0E+13 vg/mL) achieved siRNA13, siRNA17, and coPABPN1 copy numbers of 161,358 copies per cell, 26,652 copies per cell, and 21 copies per cell, respectively
- Intermediate-Dose BB-301 (3.0E+13 vg/mL, low volume) achieved siRNA13, siRNA17, and coPABPN1 copy numbers of 256,928 copies per cell, 47,944 copies per cell, and 24 copies per cell, respectively
- High-Dose BB-301 (3.0E+13 vg/mL, high volume) achieved siRNA13, siRNA17, and coPABPN1 copy numbers of 374,324 copies per cell, 57,126 copies per cell, and 52 copies per cell, respectively

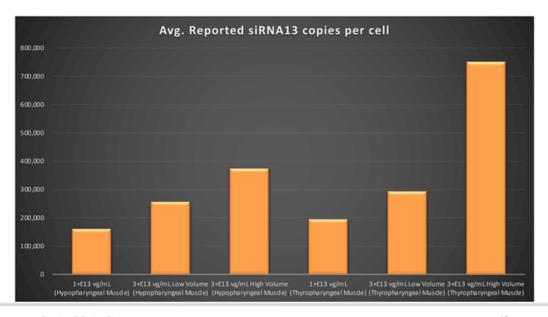
In the TP muscle:

- Low-Dose BB-301 (1.0E+13 vg/mL) achieved siRNA13, siRNA17, and coPABPN1 copy numbers of 195,182 copies per cell, 40,106 copies per cell, and 15 copies per cell, respectively
- Intermediate-Dose BB-301 (3.0E+13 vg/mL, low volume) achieved siRNA13, siRNA17, and coPABPN1 copy numbers of 293,597 copies per cell, 57,969 copies per cell, and 43 copies per cell, respectively
- High-Dose BB-301 (3.0E+13 vg/ml, high volume) achieved siRNA13, siRNA17, and coPABPN1 copy numbers of 751,484 copies per cell, 173,211 copies per cell, and 100 copies per cell, respectively

Copyright © Benitec Biopharma Ltd www.benitec.com

Interim Results for the Pilot Dosing Study: siRNA13 Expression Levels for BB-301 within Pharyngeal Muscles

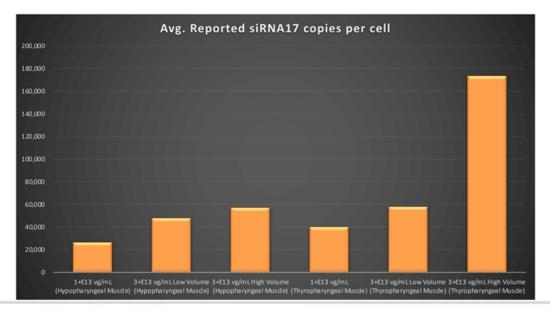




Copyright © Benitec Biopharma Ltd www.benitec.com

Interim Results for the Pilot Dosing Study: siRNA17 Expression Levels for BB-301 within Pharyngeal Muscles

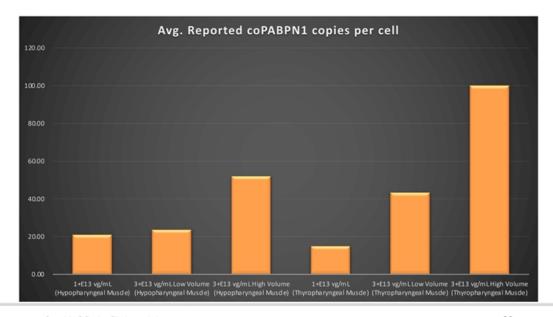




Copyright © Benitec Biopharma Ltd www.benitec.com

Interim Results for the Pilot Dosing Study: coPABPN1 Expression Levels for BB-301 within Pharyngeal Muscles





Copyright © Benitec Biopharma Ltd www.benitec.com

Interim Results for the Pilot Dosing Study: PABPN1 Silencing (i.e. target "knock-down") within Pharyngeal Muscles

- As noted above, BB-301 encodes 2 distinct siRNA species (i.e. siRNA13 and siRNA17) which are each, independently, capable of inhibiting (i.e. "silencing") the expression of all forms of the PABPN1 protein
 - siRNA13 and siRNA17 silence the expression of both wild type PABPN1 [wtPABPN1] and mutant PABPN1
- While the Beagle dog subjects treated in the current BB-301 Pilot Dosing Study do not express
 mutant PABPN1, the level of BB-301-driven gene silencing for the PABPN1 target can be accurately
 assessed due to the equivalent inhibitory effects of siRNA13 and siRNA17 on both wtPABPN1 and
 mutant PABPN1
 - Thus, the wtPABPN1 silencing activity observed in the current BB-301 Pilot Dosing Study serves as a surrogate for the activity that would be anticipated in the presence of mutant PABPN1
- BB-301 has been evaluated in prior non-clinical studies in animals that express mutant PABPN1
 and manifest the key signs and symptoms of OPMD and, in these animal models of OPMD, the
 achievement of PABPN1 silencing levels of 31% inhibition or higher led to complete resolution of
 OPMD disease symptoms and correction of the histological hallmarks of OPMD

Copyright © Benitec Biopharma Ltd www.benitec.com

Interim Results for the Pilot Dosing Study: PABPN1 BENITEC Silencing (i.e. target "knock-down") within Pharyngeal Muscles

 An interim analysis of the level of PABPN1 silencing achieved at 8-weeks revealed durable and biologically significant levels of target gene knock-down (i.e. inhibition of the expression of the gene of interest) within the pharyngeal muscle cells

In the HP muscle:

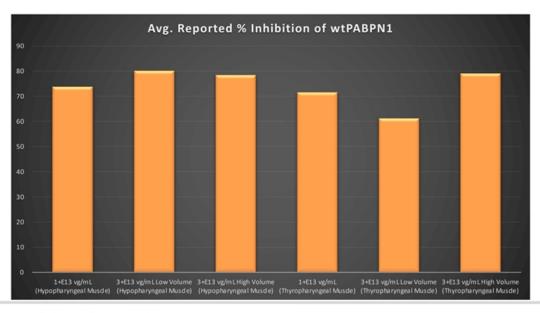
- Low-Dose BB-301 (1.0E+13 vg/mL) achieved 74% inhibition of wtPABPN1 expression
- Intermediate-Dose BB-301 (3.0E+13 vg/mL, low volume) achieved 80% inhibition of wtPABPN1 expression
- High-Dose BB-301 (3.0E+13 vg/mL, high volume) achieved 78% inhibition of wtPABPN1 expression

In the TP muscle:

- Low-Dose BB-301 (1.0E+13 vg/mL) achieved 72% inhibition of wtPABPN1 expression
- Intermediate-Dose BB-301 (3.0E+13 vg/mL, low volume) achieved 61% inhibition of wtPABPN1 expression
- High-Dose BB-301 (3.0E+13 vg/mL, high volume) achieved 79% inhibition of wtPABPN1 expression

Copyright © Benitec Biopharma Ltd www.benitec.com

Interim Results for the Pilot Dosing Study: PABPN1 Silencing (i.e. target "knock-down") within Pharyngeal Muscles



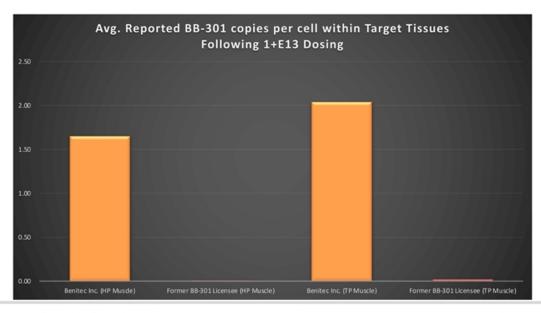
Copyright © Benitec Biopharma Ltd www.benitec.com

BB-301 Pilot Dosing Study: Key Methodological | BENITEC | BENITEC

- It is critical to highlight the key methodological distinctions between the current BB-301 Pilot Dosing Study in Beagle dogs conducted by Benitec and the prior Beagle dog dosing study carried out independently by the previous BB-301 Licensee of Benitec
- The BB-301 dosing study conducted by the prior BB-301 Licensee employed non-ideal routes and methods of BB-301 administration to the target pharyngeal muscle tissues and employed similarly limited analytical methods at the completion of the dosing phase of the study
- The Benitec team worked to optimize the route and method of administration of BB-301 and to refine the core analytical methods employed following the completion of dosing
- Following these methodological improvements, Benitec demonstrated a +24,650% improvement in BB-301 transduction of the HP muscle and a +11,027% improvement in BB-301 transduction of the TP muscle relative to the levels of BB-301 transduction observed by the previous BB-301 Licensee

Copyright © Benitec Biopharma Ltd www.benitec.com

BB-301 Pilot Dosing Study: Key Methodological | BENITEC | BENITEC



Copyright © Benitec Biopharma Ltd www.benitec.com

Interim Results for the Pilot Dosing Study: *Summary of the Key Conclusions*



An interim analysis of the BB-301 Pilot Dosing Study in Beagle dogs revealed:

- · Biologically significant, highly-consistent, dose-dependent levels of BB-301 tissue transduction
 - BB-301 copy numbers ranging from 1.7 copies per cell up to 8.6 copies per cell were achieved in the respective pharyngeal muscles after a single administration of increasing doses of BB-301
- Durable, broad-based, dose-dependent expression within the pharyngeal muscle cells of the three distinct genes comprising the BB-301 gene construct
- · Durable and biologically significant levels of target gene knock-down within the pharyngeal muscle cells
 - Low-Dose, Intermediate-Dose, and High-Dose BB-301 administration achieved similar levels of inhibition, with an average of 74% inhibition of PABPN1 expression observed across all doses
- · Robust validation of Benitec's proprietary "Silence and Replace" approach has been achieved

Copyright © Benitec Biopharma Ltd www.benitec.com

BB-301 Development Program and Benitec Pipeline Updates: *Key Upcoming Milestones*



- Benitec has scheduled a Scientific Advice Meeting in France in May 2021 to review the interim data and the Phase 1 clinical trial design
- Benitec continues to plan for the initiation of the first-in-human clinical study of BB-301 in OPMD patients in 2022
- The interim data for the BB-301 Pilot Dosing Study validate the promise of the "Silence and Replace" approach to disease management, and Benitec plans to provide additional pipeline updates in 2H2021

Copyright © Benitec Biopharma Ltd www.benitec.com

Benitec Biopharma Announces Successful Results from the Interim Analysis of the BB-301 Pilot Dosing Study

Highlights from the Interim Analysis:

- Biologically significant, highly-consistent, dose-dependent levels of BB-301 tissue transduction (i.e. delivery of the multi-functional genetic construct into the target pharyngeal muscle cells)
 - BB-301 copy numbers ranging from 1.7 copies per cell up to 8.6 copies per cell were achieved in the respective pharyngeal muscles after a single administration of increasing doses of BB-301
- Durable, broad-based, dose-dependent expression within the pharyngeal muscle cells of the three distinct genes comprising the BB-301 gene construct (i.e., siRNA13, siRNA17, and codon optimized PABPN1)
- Durable and biologically significant levels of target gene knock-down (i.e., inhibition of the expression of the gene of interest) within the
 pharyngeal muscle cells
 - Low-Dose, Intermediate-Dose, and High-Dose BB-301 administration achieved similar levels of inhibition, with an average of 74% inhibition of PABPN1 expression observed across all doses
 - BB-301 has been evaluated in prior non-clinical studies in animals that express mutant PABPN1 and manifest the key signs and symptoms of Oculopharyngeal Muscular Dystrophy (OPMD) and, in these animal models of OPMD, the achievement of PABPN1 silencing levels of 31% inhibition or higher led to complete resolution of OPMD disease symptoms and correction of the histological hallmarks of OPMD
- Finally, it is critical to highlight the key distinctions between the currentBB-301 Pilot Dosing Study in Beagle dogs conducted by Benitec and the prior Beagle dog dosing study carried out independently by the previous BB-301 licensee of Benitec
 - The Benitec team optimized the route and method of administration for BB-301 and refined the core analytical methods employed following the completion of dosing
 - Following these methodological improvements, Benitec demonstrated a 248-fold improvement (+24,650%) and a 111-fold improvement (+11,027%) in BB-301 transduction of the two key pharyngeal muscles relative to the levels ofBB-301 transduction observed in the analogous Beagle dog study conducted by the previous BB-301 licensee
- Benitec has scheduled a Scientific Advice Meeting in France in May 2021 to review the interim data and the Phase 1 clinical trial design, and the Company continues to plan for the initiation of the first-in-human clinical study of BB-301 in OPMD patients in 2022
- Robust validation of Benitec's proprietary "Silence-and-Replace" approach has been achieved

 The data derived from the interim analysis validate the promise of the "Silence-and-Replace" approach to disease management, and Benitec plans to provide additional pipeline updates in 2H 2021

HAYWARD, Calif., February 24, 2021 — Benitec Biopharma Inc., a development-stage biotechnology company focused on the advancement of novel genetic medicines, today announced the successful results of the interim analysis of the BB-301 Pilot Dosing Study. In addition to the data summarized below, please see the accompanying slide presentation available at www.benitec.com and accessible via the following link.

The proprietary DNA-directed RNA interference (ddRNAi) platform combines RNA interference (RNAi) with classical AAV-based gene therapy. Through the use of the ddRNAi platform Benitec's goal is to create genetic medicines that, following a single administration, will enable target tissues to perpetually produce siRNA molecules which facilitate the sustained silencing of disease-causing genes. Importantly, the ddRNAi platform also allows for concomitant delivery of wild type replacement genes, and these distinct genetic elements work in concert to silence the expression of disease-causing mutant genes and to simultaneously replace the mutant genes with normal (wild type) genes to restore the natural underlying physiology of the diseased tissues. BB-301, the most advanced genetic medicine currently under development by Benitec, employs the proprietary platform, which allows for a "Silence and Replace" approach to the treatment of Oculopharyngeal Muscular Dystrophy (OPMD).

BB-301 is a first-in-class genetic medicine employing the "Silence and Replace" approach for the treatment of OPMD. OPMD is a chronic, life-threatening genetic disorder affecting approximately 15,000 patients in the United States, Canada, Western Europe, and Israel. OPMD is caused by a mutation in the gene encoding poly(A) binding protein nuclear 1 (PABPN1). Patients with OPMD lose the ability to swallow liquids and solids, and the natural history of the disorder is characterized by chronic malnutrition, aspiration, and fatal episodes of aspiration pneumonia. Currently, no therapeutic agents are approved for the treatment of OPMD. Additionally, no surgical interventions capable of altering the long-term natural history of OPMD are available. BB-301 has received Orphan Drug Designation in the United States and the European Union which provides commercial exclusivity (independent of intellectual property protection) and opportunities for efficient pathways for regulatory review and approval. While OPMD is a rare (Orphan) disorder, the commercial opportunity for a safe and efficacious therapeutic agent in this indication exceeds \$1 billion over the course of the commercial life of the product.

Benitec has previously outlined the core IND-enabling studies required by global regulatory agencies to support the initiation ofBB-301 clinical trials in OPMD patients, and these IND-enabling studies include a BB-301 Pilot Dosing Study in large animals and a classical 12-week GLP Toxicology and Biodistribution Study. BB-301 is directly injected into the pharyngeal muscles known to underlie the morbidity and mortality characterizing the natural history of OPMD. Against this backdrop, the BB-301 Pilot Dosing Study in large animal subjects was conducted to demonstrate that direct intramuscular injection of BB-301 via the use of a proprietary dosing device in an open surgical procedure could safely achieve the following goals:

Biologically significant, highly-consistent, dose-dependent levels of BB-301 tissue transduction (i.e., delivery of the multi-functional genetic
construct into the target pharyngeal muscle cells)

- Durable, broad-based, dose-dependent expression within the pharyngeal muscle cells of the three distinct genes comprising the BB-301 gene construct
- Durable and biologically significant levels of target gene knock-down (i.e., inhibition of the expression of the gene of interest) within the
 pharyngeal muscle cells

The Pilot Dosing Study evaluated the safety and biological activity of two concentrations of BB-301 (1.0+E13 vg/mL and 3.0+E13 vg/mL) across three distinct doses (1.0+E13 vg/mL, 3.0+E13 vg/mL with a low injection volume, and 3.0+E13 vg/mL with a high injection volume) following direct intramuscular injection into the Hypopharyngeus (HP) muscles and the Thyropharyngeus (TP) muscles of Beagle dogs via the use of a proprietary delivery device employed in an open surgical procedure. The HP muscle in Beagle dogs corresponds to the Middle Pharyngeal Constrictor muscle in Human subjects, and the TP muscle in Beagle dogs corresponds to the Inferior Pharyngeal Constrictor muscle in Human subjects. BB-301 was injected only on Day 1 of the Pilot Dosing Study, and the corresponding canine pharyngeal muscles were harvested for analysis after 8 weeks on study. BB-301 dosing was carried out by both a veterinary surgeon and a practicing Otolaryngologist who has extensive experience with the provision of palliative surgical care for OPMD patients.

Further data analyses are ongoing for the canine subjects treated in the BB-301 Pilot Dosing Study, and the interim data-points highlighted today are derived from completed analyses of pharyngeal muscle tissues isolated from the 6 Beagle dog subjects to date (of the 24-subject study population). The data-set and the initial conclusions will be updated as additional subjects are analyzed. The key preliminary results are summarized at the end of this announcement

Finally, it is critical to highlight the key methodological distinctions between the currentBB-301 Pilot Dosing Study in Beagle dogs conducted by Benitec and the prior Beagle dog dosing study carried out independently by the previous BB-301 licensee of Benitec. The BB-301 dosing study conducted by the prior BB-301 licensee employed non-ideal routes and methods of BB-301 administration to the target pharyngeal muscle tissues and employed similarly limited analytical methods at the completion of the dosing phase of the study. The Benitec team worked to optimize the route and method of administration of BB-301 and to refine the core analytical methods employed following the completion of dosing.

Following these methodological improvements, Benitec demonstrated a 248-fold improvement (+24,650%) in BB-301 transduction of the HP muscle and a 111-fold improvement (+11,027%) in BB-301 transduction of the TP muscle relative to the levels of BB-301 transduction observed by the previous BB-301 licensee.

Benitec has scheduled a Scientific Advice Meeting in France in May 2021 to review the interim data and the Phase 1 clinical trial design, and the Company continues to plan for the initiation of the first-in-human clinical study of BB-301 in OPMD patients in 2022. The interim data validate the promise of the "Silence and Replace" approach to disease management, and Benitec plans to provide additional pipeline updates in 2H2021.

Preliminary Results of the Pilot Dosing Study:

Regarding Pharyngeal Muscle Tissue Transduction Levels Observed for BB-301:

In the HP muscle:

• Low-Dose BB-301 (1.0E+13 vg/mL) achieved a vector copy number of 1.7 copies per cell

- Intermediate-Dose BB-301 (3.0E+13 vg/mL, low volume) achieved a vector copy number of 3.5 copies per cell
- High-Dose BB-301 (3.0E+13 vg/mL, high volume) achieved a vector copy number of 7.2 copies per cell

In the TP muscle:

- Low-Dose BB-301 (1.0E+13 vg/mL) achieved a vector copy number of 2.0 copies per cell
- Intermediate-Dose BB-301 (3.0E+13 vg/mL, low volume) achieved a vector copy number of 2.3 copies per cell
- High-Dose BB-301 (3.0E+13 vg/mL, high volume) achieved a vector copy number of 8.6 copies per cell

Regarding Gene Expression Levels Observed for BB-301 Within the Pharyngeal Muscle Tissues:

BB-301 encodes 2 distinct siRNA species (i.e. siRNA13 and siRNA17) which are each, independently, capable of inhibiting (i.e. "silencing") the expression of the mutant form of the PABPN1 protein and the wild type (i.e. endogenous) form of the PABPN1 protein (importantly, the mutant form of the PABPN1 protein underlies the development and progression of OPMD)

BB-301 also codes for a wild type version of the PABPN1 protein whose intracellular expression is unaffected by the inhibitory activities of siRNA13 and siRNA17, and this codon optimized PABPN1 protein (i.e. coPABPN1) serves to replenish the endogenous form of the PABPN1 protein and to replace the mutant form of PABPN1 that underlies the development and progression of OPMD in diseased tissues

For comparative purposes, is should be noted that the average level of expression for wild type PABPNI within the pharyngeal muscle cells of Beagle dogs is 4.5 copies per cell to 7.8 copies per cell

In the HP muscle:

- Low-Dose BB-301 (1.0E+13 vg/mL) achieved siRNA13, siRNA17, and coPABPN1 copy numbers of 161,358 copies per cell, 26,652 copies per cell, and 21 copies per cell, respectively
- Intermediate-Dose BB-301 (3.0E+13 vg/mL, low volume) achieved siRNA13, siRNA17, and coPABPN1 copy numbers of 256,928 copies per cell, 47,944 copies per cell, and 24 copies per cell, respectively
- High-Dose BB-301 (3.0E+13 vg/mL, high volume) achieved siRNA13, siRNA17, and coPABPN1 copy numbers of 374,324 copies per cell, 57,126 copies per cell, and 52 copies per cell, respectively

In the TP muscle:

- Low-Dose BB-301 (1.0E+13 vg/mL) achieved siRNA13, siRNA17, and coPABPN1 copy numbers of 195,182 copies per cell, 40,106 copies per cell, and 15 copies per cell, respectively
- Intermediate-Dose BB-301 (3.0E+13 vg/mL, low volume) achieved siRNA13, siRNA17, and coPABPN1 copy numbers of 293,597 copies per cell, 57,969 copies per cell, and 43 copies per cell, respectively
- High-Dose BB-301 (3.0E+13 vg/mL, high volume) achieved siRNA13, siRNA17, and coPABPN1 copy numbers of 751,484 copies per cell, 173,211 copies per cell, and 100 copies per cell, respectively

Regarding Wild Type PABPN1 Silencing (i.e. target "knock-down") Observed for BB-301 Within the Pharyngeal Muscle Tissues:

As noted above, BB-301 encodes 2 distinct siRNA species (i.e. siRNA13 and siRNA17) which are each, independently, capable of inhibiting (i.e. "silencing") the expression of all forms of the PABPN1 protein (siRNA13 and siRNA17 silence the expression of both wild type PABPN1 [wtPABPN1] and mutant PABPN1)

While the Beagle dog subjects treated in the current BB-301 Pilot Dosing Study do not express mutant PABPN1, the level of BB-301-driven gene silencing for the PABPN1 target can be accurately assessed due to the equivalent inhibitory effects of siRNA13 and siRNA17 on both wtPABPN1 and mutant PARPN1

Thus, the wtPABPN1 silencing activity observed in the currentBB-301 Pilot Dosing Study serves as a surrogate for the activity that would be anticipated in the presence of mutant PABPN1

BB-301 has been evaluated in prior non-clinical studies in animals that express mutant PABPN1 and manifest the key signs and symptoms of OPMD and, in these animal models of OPMD, the achievement of PABPN1 silencing levels of 31% inhibition or higher led to complete resolution of OPMD disease symptoms and correction of the histological hallmarks of OPMD

In the HP muscle:

- Low-Dose BB-301 (1.0E+13 vg/mL) achieved 74% inhibition of wtPABPN1 expression
- Intermediate-Dose BB-301 (3.0E+13 vg/mL, low volume) achieved 80% inhibition of wtPABPN1 expression
- High-Dose BB-301 (3.0E+13 vg/mL, high volume) achieved 78% inhibition of wtPABPN1 expression

In the TP muscle:

- Low-Dose BB-301 (1.0E+13 vg/mL) achieved 72% inhibition of wtPABPN1 expression
- Intermediate-Dose BB-301 (3.0E+13 vg/mL, low volume) achieved 61% inhibition of wtPABPN1 expression
- High-Dose BB-301 (3.0E+13 vg/mL, high volume) achieved 79% inhibition of wtPABPN1 expression

About Benitec Biopharma, Inc.

Benitec Biopharma, Inc. ("Benitec" or the "Company") is a development-stage biotechnology company focused on the advancement of novel genetic medicines with its headquarters in Hayward, California. The proprietary platform, called DNA-directed RNA interference, or ddRNAi, combines RNA interference, or RNAi, with gene therapy to create medicines that facilitate sustained silencing of disease-causing genes following a single administration. The Company is developing ddRNAi-based therapeutics for chronic and life-threatening human conditions including Oculopharyngeal Muscular Dystrophy (OPMD), and Chronic Hepatitis B. A comprehensive overview of the Company can be found on Benitec's website at www.benitec.com.

Forward Looking Statements

Except for the historical information set forth herein, the matters set forth in this press release represent forward-looking statements, including statements regarding BB-301, Benitec's plans to develop and commercialize its product candidates, the timing of the initiation and completion of preclinical and clinical trials, the timing of patient enrolment and dosing in clinical trials, the timing of expected regulatory filings, the clinical utility and potential attributes and benefits of ddRNAi and Benitec's product candidates, potential future out-licenses and collaborations, the intellectual property position and the ability to procure additional sources of financing, and other forward-looking statements. In addition, preliminary results or other preliminary analyses do not in any way ensure that later or final results in a clinical trial or in similar clinical trials will replicate those interim results.

These forward-looking statements are based on the Company's current expectations and subject to risks and uncertainties that may cause actual results to differ materially Some of the risks and uncertainties that may cause our actual results, performance or achievements to differ materially from those expressed or implied by forward-looking statements include the following:

- the success of our plans to develop and potentially commercialize our product candidates;
- · the timing of the initiation and completion of preclinical studies and clinical trials;
- the timing and sufficiency of patient enrollment and dosing in any future clinical trials;
- the timing of the availability of data from clinical trials;
- · the timing and outcome of regulatory filings and approvals;
- unanticipated delays;

- sales, marketing, manufacturing and distribution requirements;
- market competition and the acceptance of our products in the marketplace;
- · regulatory developments in the United States;
- the development of novel AAV vectors;
- · the plans of licensees of our technology;
- the clinical utility and potential attributes and benefits of ddRNAi and our product candidates;
- including the potential duration of treatment effects and the potential for a "one shot" cure;
- · our dependence on our relationships with collaborators and other third parties;
- expenses, ongoing losses, future revenue, capital needs and needs for additional financing;
- · the length of time over which we expect our cash and cash equivalents to be sufficient to execute on our business plan;
- our intellectual property position and the duration of our patent portfolio;
- · the impact of local, regional, and national and international economic conditions and events; and
- the impact of the current COVID-19 pandemic, the disease caused by the SARS-CoV-2 virus, which may adversely impact our business and preclinical and future clinical trials;

as well as other risks detailed under the caption "Risk Factors" in our reports filed with the SEC from time to time. Any forward-looking statements in this release speak only as of the date on which it was made. We undertake no obligation to publicly update or revise any forward-looking statement, whether as a result of new information, future events or otherwise.

Media & Investor Relations Contact:

Jay A. Morakis

CEO of M Group Strategic Communications (for Benitec Biopharma, Inc.)

Phone: 646-859-5951

Email: jmorakis@mgroupsc.com